

TECHNOLOGY AND EPIDEMIOLOGY FROM STAGECOACHES TO STAR WARS

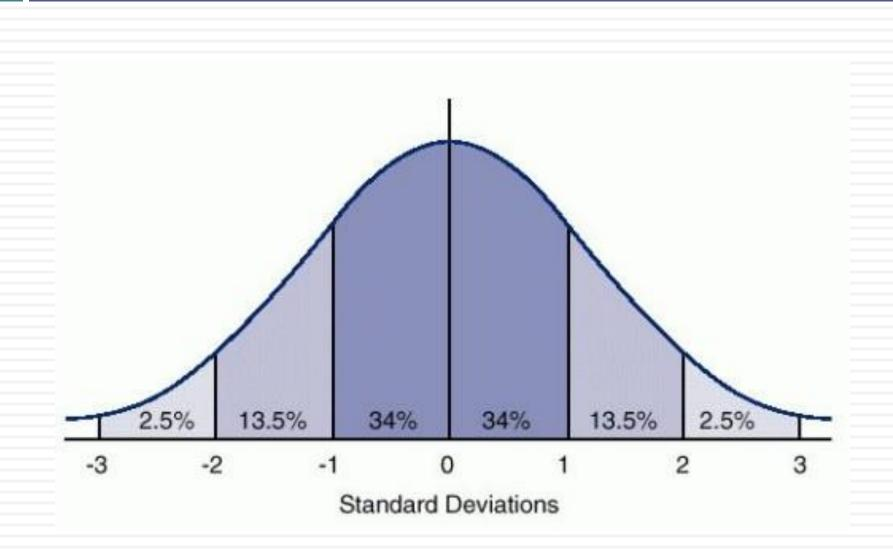
Tim Cheney

Chooper's Guide | The Choopers Foundation

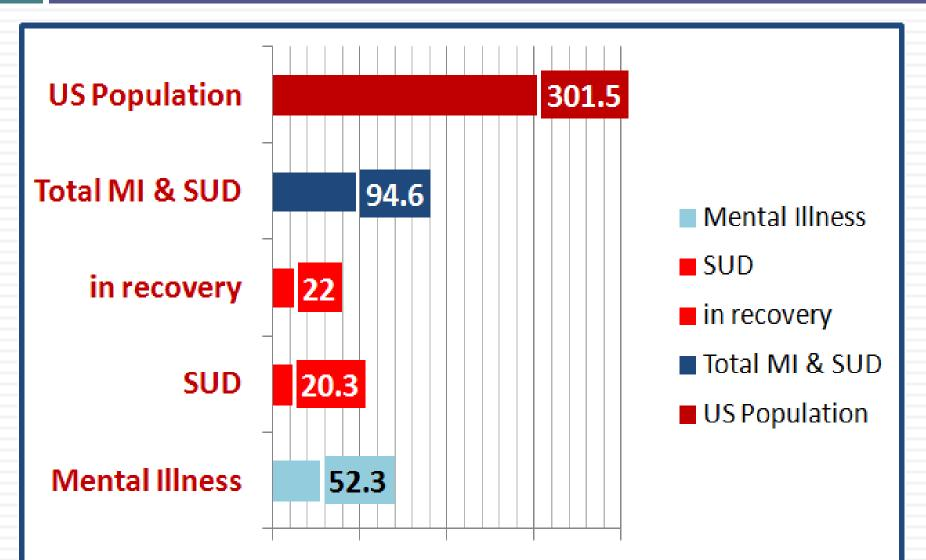
. WAR MORTALITY COMPARISON

World War II	1941-45	291,557
American Civil War	1861-65	212,938
World War I	1917-18	53,402
Vietnam	1955-75	47,424
2015 Overdose Deaths	2015	47,044
Korean War	1950-53	33,746
American Revolutionary War	1775-83	8,000
Iraq/Afghanistan Wars*	2001-Present	5,281
War of 1812	1812-15	2,260
Mexican American War	1846-48	1,733
Second Seminole War	1835-42	1,500

NORMAL DISTRIBUTION CURVE



SUD & MH PREVALENCE IN US



- --- --- ---



OVERDOSE WARNING NETWORK FIRST RESPONDER OPIOID OVERDOSE REPORTING SYSTEM

Tim Cheney

Chooper's Guide | The Choopers Foundation



Our primary objectives are to elevate awareness of addiction as a disease, promote social justice, influence drug policy and to educate providers and the public.







Powered by






The Overdose Warning Network – OWN

Is the first mobile and desktop application for First Responders to enter overdose incident data. It will have one data repository that will store opioid overdose incident data which will serve as an epidemiological indicator to provide incidence and prevalence data on opioid overdose data on local, state and national levels. It will be licensed by city/town and keyed by state/town.

The Overdose Warning Network was developed for First Responders including law enforcement, Hospital, Fire and EMS personnel and other individuals administering Naloxone in an opioid overdose event. It is also available for Android and iPhone.

OBJECTIVES



Overdose Warning Network Provides:

- To provide a real time platform to track the incidence and prevalence of opioid overdoses by location and the socio-demographics of the population.
- To provide data for prevention and treatment capacity planning
- To serve as an early warning system to alert healthcare, law enforcement, policy makers and citizens.
- To provide a reliable data source for prevention and treatment budgeting
- To provide a big data resource for research.
- To provide reliable, real time data sets utilizing uniform data collection methods to inform public policy, treatment and legislation





OWN

Overdose Warning Network

First Responder Reporting System

tcheney

LOGIN

Learn more about OWN!



INCIDENT REPORTING

Add Incident

BENERAL DATA							
Event Date							
12/13/2016 5:12 PM		8					
Location							
State		City		County		Zipcode	
Select a state	~	Select a city	~	Select a county	~		
			Add New City	~~~~~~~~~~~~~~~~~~~~~~~~~~~~~~~~~~~~~~~	id New County		
ROVIDER DATA							
Provider Type		Incident #					
-	~						
ATIENT DATA							
			A408-2			20100 Party Country Road	
Gender	Race		Age	State/Residence		City/Residence	
- *	•	~		Select a state	~	Select a ci	ity Add New Ci
NCIDENT DATA							
Substances				Intervention			
Primary Substance				Naloxone Type		N. Doses	Total Dosage
		~		19. 19.	~		mg
Secondary Substances	i (Check all that apply	9		Other Interventions			
Heroin	🗉 RX Opioi	ds	ETOH				
E Fentanyl	Benzo						
Other Substances							
	COME						
ITERVENTION COT	COME						



OWN REPORTING FEATURES

Zipcode

- State
- County
- Gender
- Race
- 🗆 Age
- Primary Substance
- Secondary Substance(s)

- Naloxone Type
- Naloxone Dosage
- Provider Type
- Intervention Outcome
- Victim Location Origin
- Custom Reports
- 8 Variable sub groups
- Incident Heat Maps
- Export to CSV

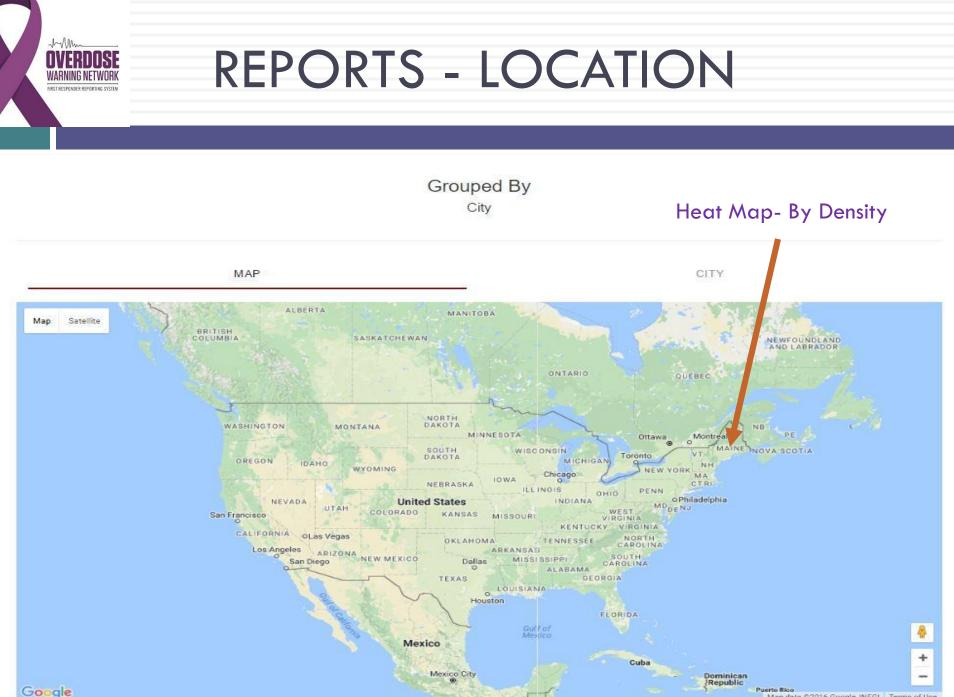


REPORTS - CUSTOM

Create Report

Select items for a custom report

State	City		County	County		Zipcode	
Select states	Select diffes		Select counties		Select zipcodes		
ATIENT DATA							
ge		Gender		Race			
Select ages		Select genders		Selectrace	s ()		
Select primary substances							
TERVENTION OUTCOME							
ITERVENTION OUTCOME							
TERVENTION OUTCOME							
TERVENTION OUTCOME tervention Outcome Select intervention outcomes						_	
TERVENTION OUTCOME							





No data available in table

Show 10 🗸 entries

0 D







(January 2017)

- Push Notifications by City or State
- Drill Down Heat Map for Detail Incident Data
- New Locations
 - Canada
 - United Kingdom
- Intervention Type
 - Naloxone Route of Administration
 - Number of Naloxone Dosages
 - Total Dosage Administered
- Provider Type (Law Enforcement, EMS, Family, Bystander, etc.)
- Victim Origin City and State



ADMINISTRATION - LEVELS

Managa	AVA	-
Manage	Level	12

ReportFeatures	Diamond	Gold	Silver	Bronze	Free
State	8	8	×	8	Ð
City	8	8	8	8	8
County	8	8	0	B	B
Zipcode	×	0	8	8	U
Age	8	8	Ū.	B	Ð
Gender	×	8	×	8	U
Race	8	0	ũ	8	8
Primary Substance	×	8	×	8	8
Secondary Substance	8	0	U	в	Ð
Intervention Outcome	e.	и	×	×	U



LET'S GO ONLINE



DHTTP://WWW.OVERDOSEDATA.COM